

MARIA PAPPAS COOK COUNTY TREASURER

Debt Disclosure Report

- With New Debt per Property Feature

June 2021

Acknowledgement

Thank you to R. Bruce Dold and John McCormick for continually shining a light on the financial challenges faced in the Chicago region.

Maria Pappas Cook County Treasurer

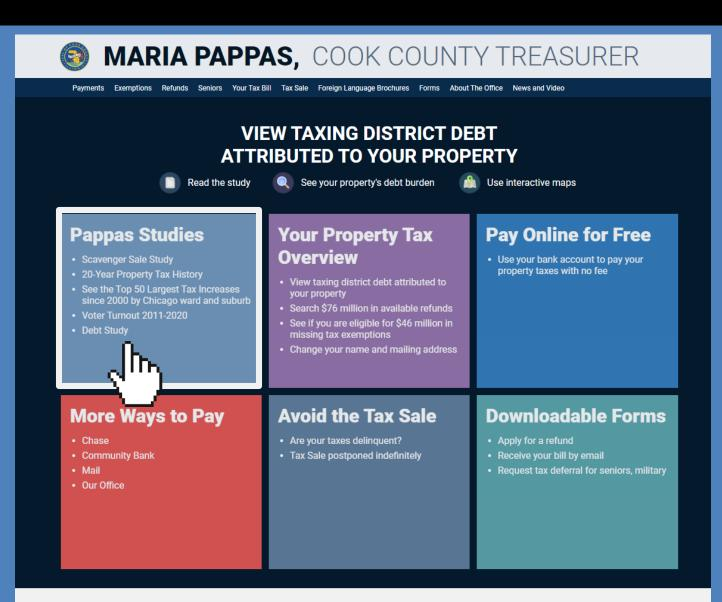
Debt Disclosure – What it Is, Why it Matters

The Cook County Debt Disclosure Ordinance, passed in 2009, requires the 547 local governments in Cook County to report their outstanding debt, pension and post-employment benefit obligations to the Treasurer's Office.

The Office in turn reports all local government debt – which includes all bond and other credit balances plus unfunded pension and post-employment benefits – to the public.

Local government debt is paid off primarily with revenue from property taxes. As debts and obligations rise, so too does the tax burden on owners of businesses and homes.

Find the Study at cookcountytreasurer.com



What's New in this Study?

In most government debt reports, analysts calculate the government debt per person. But the government debt burden is not divided equally among every person living in a particular area.

Because local government debt is primarily paid off with property taxes, the burden is divided among individual property owners, based on the market value of their properties.

With this study, the Treasurer's Office provides a new way to gauge the debt burden: by property instead of by person. Now, every property owner can find out how much of the debt burden falls on their property.

Office of Cook County Treasurer Maria Pappas

PART I - FIND YOUR DEBT AT COOKCOUNTYTREASURER.COM

Debt to Property Value

Property owners can now visit cookcountytreasurer.com to compare:

- Local government debt for each property relative to the property's value
- Total local government debt* in each city and village to total property value in each city and village

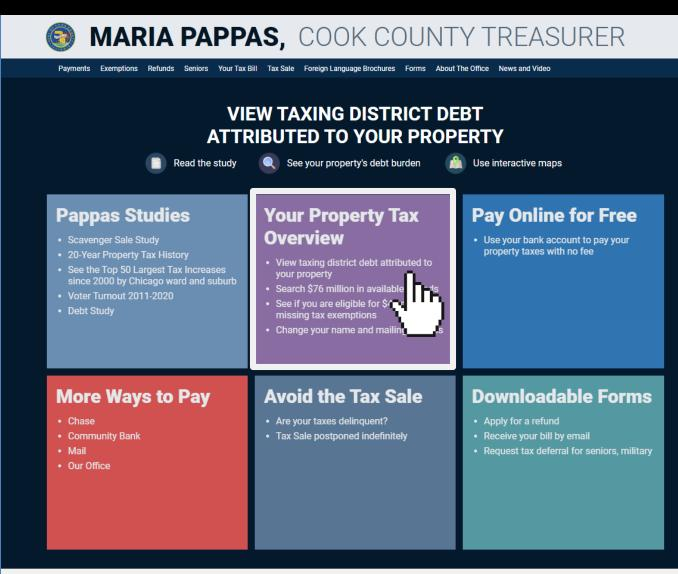
* Suburban school debt does not include pension liabilities, because those obligations are borne by the state, not local government.

Find Your Debt to Property Value

On the home page, click "Your Property Tax Overview."

Search your property by PIN or address.

Click the "Property Debt" button.



Commercial Property: Chicago

Willis Tower

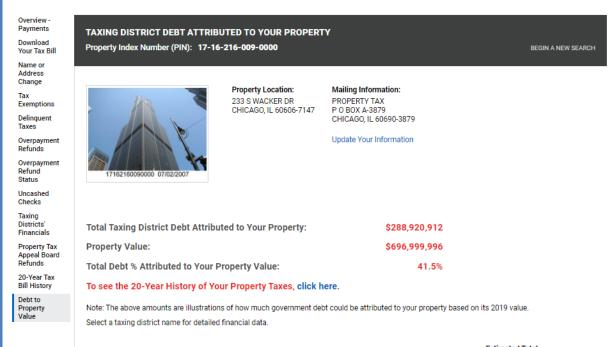
PIN 17-16-216-009-0000

Total Debt: \$288,920,912

S MARIA PAPPAS, COOK COUNTY TREASURER

Payments Exemptions Refunds Seniors Your Tax Bill Tax Sale Foreign Language Brochures Forms About The Office News and Video

Your Property Tax Overview



Your Taxing Districts	Total Debts and Liabilities	District Property Value	Property Value	% of Taxing District Debt	Estimated Total Debts and Liabilities to Property
Metro Water Reclamation Dist of Chicago	\$4,649,117,000	\$530,866,458,606	\$696,999,996	0.1312948%	\$6,104,048
Chicago Park District	\$2,532,526,000	\$282,279,034,215	\$696,999,996	0.2469188%	\$6,253,283
Board of Education Chicago	\$27,536,280,000	\$282,279,034,215	\$696,999,996	0.2469188%	\$67,992,251
Chicago Community College Dist	\$517,170,969	\$282,201,174,059	\$696,999,996	0.2469869%	\$1,277,345
City of Chicago	\$73,890,808,000	\$282,279,034,215	\$696,999,996	0.2469188%	\$182,450,294
Cook County Forest Preserve District	\$517,794,937	\$540,825,167,590	\$696,999,996	0.1288771%	\$667,319
County of Cook	\$18,759,240,025	\$540,825,167,590	\$696,999,996	0.1288771%	\$24,176,372

Total Taxing District Debt Attributed to Your Property: \$288,920,912

Commercial Property: Schaumburg

Woodfield Mall

PIN 07-13-200-035-0000

> **Total Debt:** \$38,708,061

MARIA PAPPAS, COOK COUNTY TREASURER (\mathbf{e})

Payments Exemptions Refunds Seniors Your Tax Bill Tax Sale Foreign Language Brochures Forms About The Office News and Video

Your Property Tax Overview

Overview -

Payments

Download

Name or Address Change

Tax

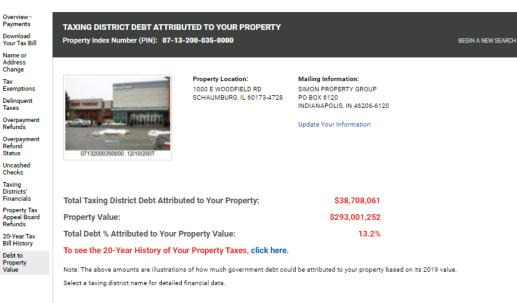
Taxes

Refunds

Refund Status Uncashed Checks Taxing

Districts Financials

Debt to Property Value



Your Taxing Districts	Total Debts and Liabilities	District Property Value	Property Value	% of Taxing District Debt	Estimated Total Debts and Liabilities to Property
Northwest Mosquito Abatement Wheeling	\$630,071	\$89,535,159,586	\$293,001,252	0.3272471%	\$2,062
Metro Water Reclamation Dist of Chicago	\$4,649,117,000	\$530,866,458,606	\$293,001,252	0.0551930%	\$2,565,988
Schaumburg Twp Library	\$1,400,039	\$14,649,710,374	\$293,001,252	2.0000481%	\$28,001
Schaumburg Park District	\$49,108,935	\$10,795,031,922	\$293,001,252	2.7142231%	\$1,332,926
Schaumburg Park District	\$19,863,821	\$10,795,031,922	\$293,001,252	2.7142231%	\$539,148
Harper Coll Comm College 512 (Palatine)	\$217,927,355	\$62,103,883,243	\$293,001,252	0.4717922%	\$1,028,164
Township HS District 211 (Palatine)	\$159,657,637	\$26,901,490,512	\$293,001,252	1.0891636%	\$1,738,933
School District 54 (Schaumburg)	\$329,884,523	\$15,155,298,618	\$293,001,252	1.9333255%	\$6,377,742
Village of Schaumburg	\$509,279,246	\$10,189,856,538	\$293,001,252	2.8754208%	\$14,643,921
Town of Schaumburg	\$384,505	\$14,993,211,584	\$293,001,252	1.9542261%	\$7,514
Cook County Forest Preserve District	\$517,794,937	\$540,825,167,590	\$293,001,252	0.0541767%	\$280,524
County of Cook	\$18,759,240,025	\$540,825,167,590	\$293,001,252	0.0541767%	\$10,163,138
					400 700 061

Total Taxing District Debt Attributed to Your Property: \$38,708,061

Commercial Property: Calumet City

River Oaks Shopping Center

PIN 30-19-100-135-0000

> **Total Debt:** \$11,223,212

MARIA PAPPAS, COOK COUNTY TREASURER 0

Payments Exemptions Refunds Seniors Your Tax Bill Tax Sale Foreign Language Brochures Forms About The Office News and Video

Your Property Tax Overview

Overview - Payments	TAXING DISTRICT DEBT ATTRIBUT	TED TO YOUR PROPERTY		
Download Your Tax Bill	Property Index Number (PIN): 30-19-1	100-135-0000		BEGIN A NEW SEARCH
Name or Address Change				
Tax Exemptions	and the second of	Property Location: 96 RIVER OAKS DR CALUMET CITY, IL 60409-5503	Mailing Information: NAMDAR REALTY GRP LLC 150 GREAT NECK RD #304	
Delinquent Taxes	A DESCRIPTION OF THE OWNER OWNER OF THE OWNER OWNER	CALOMET CIT1, 12 00405-0000	GREAT NECK, NY 11021-3309	
Overpayment Refunds	A Contraction		Update Your Information	
Overpayment Refund Status				
Uncashed Checks				
Taxing Districts' Financials	Total Taxing District Debt Attribute	ed to Your Property:	\$11,223,212	
Property Tax Appeal Board	Property Value:		\$25,829,000	
Refunds	Total Debt % Attributed to Your Pro	operty Value:	43.5%	
20-Year Tax Bill History	To see the 20-Year History of Your	Property Taxes, click here.		
Debt to Property Value	Note: The above amounts are illustrations	of how much government debt cou	ld be attributed to your property based on its 2019	value.
	Select a taxing district name for detailed fir	nancial data		

Select a taxing district name for detailed financial data.

Your Taxing Districts	Total Debts and Liabilities	District Property Value	Property Value	% of Taxing District Debt	Estimated Total Debts and Liabilities to Property
South Cook Mosquito Abatement Harvey	\$2,228,058	\$64,987,319,364	\$25,829,000	0.0397447%	\$886
Metro Water Reclamation Dist of Chicago	\$4,649,117,000	\$530,866,458,606	\$25,829,000	0.0048654%	\$226,200
Calumet Memorial Park Dist	\$2,400,000	\$1,464,332,279	\$25,829,000	1.7638756%	\$42,333
South Suburban Coll Dist 510 (S Holland)	\$25,798,439	\$11,523,685,352	\$25,829,000	0.2241384%	\$57,824
Thornton Fractional HS 215 (Cal City)	\$62,309,434	\$2,494,579,976	\$25,829,000	1.0354048%	\$645,155
Hoover-Schrum School Dist 157 (Cal City)	\$20,846,015	\$327,228,572	\$25,829,000	7.8932594%	\$1,645,430
City of Calumet City	\$364,132,376	\$1,228,116,857	\$25,829,000	2.1031386%	\$7,658,209
Town of Thornton	\$6,678,889	\$6,501,586,383	\$25,829,000	0.3972723%	\$26,533
Cook County Forest Preserve District	\$517,794,937	\$540,825,167,590	\$25,829,000	0.0047759%	\$24,729
County of Cook	\$18,759,240,025	\$540,825,167,590	\$25,829,000	0.0047759%	\$895,913

Total Taxing District Debt Attributed to Your Property:

\$11,223,212

Commercial Property: Des Plaines

Rivers Casino

PIN 09-34-300-045-0000

> **Total Debt:** \$10,305,998

MARIA PAPPAS, COOK COUNTY TREASURER

Payments Exemptions Refunds Seniors Your Tax Bill Tax Sale Foreign Language Brochures Forms About The Office News and Video

Your Property Tax Overview

Overview -

Payments

Download

Tax

Exemptions

Delinquent

Overpayment

Refunds Overpayment Refund Status Uncashed Checks Taxing

Districts Financials

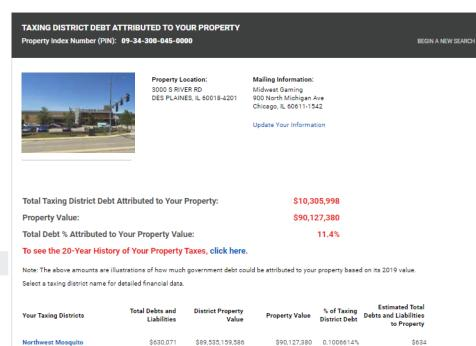
Property Tax Appeal Board Refunds

20-Year Tax Bill History

Debt to Property Value

Taxes

Your Tax Bill Name or Address Change



-	Liabilities	Value		District Debt	to Property
Northwest Mosquito Abatement Wheeling	\$630,071	\$89,535,159,586	\$90,127,380	0.1006614%	\$634
Metro Water Reclamation Dist of Chicago	\$4,649,117,000	\$530,866,458,606	\$90,127,380	0.0169774%	\$789,300
Des Plaines Park District	\$15,351,992	\$5,888,595,721	\$90,127,380	1.5305411%	\$234,969
Oakton College Dist Skokie Des Plaines	\$93,941,502	\$82,639,469,471	\$90,127,380	0.1090609%	\$102,453
Maine Township High School District 207	\$253,302,156	\$18,058,341,477	\$90,127,380	0.4990900%	\$1,264,206
Comm Consolidated SD 62 (Des Plaines)	\$98,194,358	\$5,924,991,261	\$90,127,380	1.5211395%	\$1,493,673
City of Des Plaines	\$241,481,211	\$6,811,206,967	\$90,127,380	1.3232219%	\$3,195,332
Town of Maine	\$2,394,303	\$16,658,072,005	\$90,127,380	0.5410433%	\$12,954
Cook County Forest Preserve District	\$517,794,937	\$540,825,167,590	\$90,127,380	0.0166648%	\$86,289
County of Cook	\$18,759,240,025	\$540,825,167,590	\$90,127,380	0.0166648%	\$3,126,188
	Total	Taxing District Debt	Attributed to Yo	ur Property:	\$10,305,998

Total Taxing District Debt Attributed to Your Property:

Commercial Property: Arlington Heights

Arlington Park Racetrack

PIN 02-25-202-008-0000

Total Debt: \$3,090,163

S MARIA PAPPAS, COOK COUNTY TREASURER

Payments Exemptions Refunds Seniors Your Tax Bill Tax Sale Foreign Language Brochures Forms About The Office News and Video

TAXING DISTRICT DEBT ATTRIBUTED TO YOUR PROPERTY

Property Index Number (PIN): 02-25-202-008-0000

Your Property Tax Overview

Overview -Payments Download Your Tax Bill Name or Address Change Tax Exemptions Delinquent Taxes Overpayment Refund Soverpayment Refund

Status

Uncashed Checks Taxing Districts' Financials Property Tax

Appeal Board Refunds 20-Year Tax Bill History

Debt to Property Value



02252020080000 05/23/2007

Property Location: 1000 WILKE RD ARLINGTON HEIGHTS, IL 60004-4464 Mailing Information: ARLNGTON PK RACETRACK PO BOX 7 ARLNGTON HTS, IL 60006-0007 BEGIN A NEW SEARCH

Update Your Information

	Total Taxing District Debt Attributed to Your Property:	\$3,090,163
d	Property Value:	\$30,854,572
	Total Debt % Attributed to Your Property Value:	10.0%
	To see the 20-Year History of Your Property Taxes, click here.	

Note: The above amounts are illustrations of how much government debt could be attributed to your property based on its 2019 value. Select a taxing district name for detailed financial data.

Your Taxing Districts	Total Debts and Liabilities	District Property Value	Property Value	% of Taxing District Debt	Estimated Total Debts and Liabilities to Property
Northwest Mosquito Abatement Wheeling	\$630,071	\$89,535,159,586	\$30,854,572	0.0344608%	\$217
Metro Water Reclamation Dist of Chicago	\$4,649,117,000	\$530,866,458,606	\$30,854,572	0.0058121%	\$270,212
Salt Creek Rural Park Dist Palatine	\$4,359,714	\$568,067,265	\$30,854,572	5.4314997%	\$236,798
Harper Coll Comm College 512 (Palatine)	\$217,927,355	\$62,103,883,243	\$30,854,572	0.0496822%	\$108,271
Fownship HS District 214 Arlington Hts)	\$199,392,206	\$30,817,122,213	\$30,854,572	0.1001215%	\$199,635
Community Consolidated SD 15 (Palatine)	\$282,674,268	\$13,398,290,281	\$30,854,572	0.2302874%	\$650,963
/illage of Arlington Heights	\$183,326,072	\$10,836,993,665	\$30,854,572	0.2847152%	\$521,957
Town of Palatine	\$991,481	\$13,087,447,253	\$30,854,572	0.2357570%	\$2,337
Cook County Forest Preserve District	\$517,794,937	\$540,825,167,590	\$30,854,572	0.0057051%	\$29,541
County of Cook	\$18,759,240,025	\$540.825.167.590	\$30.854.572	0.0057051%	\$1.070.232

Total Taxing District Debt Attributed to Your Property: \$3,090,163

Commercial Property: Melrose Park

Costco

PIN 12-35-303-020-0000

Total Debt: \$2,515,756

S MARIA PAPPAS, COOK COUNTY TREASURER

Payments Exemptions Refunds Seniors Your Tax Bill Tax Sale Foreign Language Brochures Forms About The Office News and Video

Your Property Tax Overview

Overview - Payments	TAXING DISTRICT DEBT ATTRIB	UTED TO YOUR PROPERTY		
Download Your Tax Bill	Property Index Number (PIN): 12-35	i-303-020-0000		BEGIN A NEW SEARCH
Name or Address Change				
Tax		Property Location:	Mailing Information:	
Exemptions		8400 W NORTH AVE MELROSE PARK, IL 60160-1607	COSTCO PROP TAX 1085 999 LAKE DR	
Delinquent Taxes	100 1	WEEKOSET AKK, IE OOTOOTOO	ISSAQUAH, WA 98027-8990	
Overpayment Refunds	AND A DEPENDING AND		Update Your Information	
Overpayment Refund Status	12353030200000 5/9/2011			
Uncashed Checks				
Taxing				
Districts' Financials	Total Taxing District Debt Attribu	ited to Your Property:	\$2,515,756	
Property Tax		ited to rour roperty.		
Appeal Board Refunds	Property Value:		\$9,866,404	
20-Year Tax Bill History	Total Debt % Attributed to Your F	Property Value:	25.5%	
Debt to	To see the 20-Year History of Yo	our Property Taxes, click here.		
Property Value	Note: The above amounts are illustration	ns of how much government debt coul	d be attributed to your property based on its :	2019 value.

Note: The above amounts are illustrations of how much government debt could be attributed to your property based on its 2019 value. Select a taxing district name for detailed financial data.

Your Taxing Districts	Total Debts and Liabilities	District Property Value	Property Value	% of Taxing District Debt	Estimated Total Debts and Liabilities to Property	
Metro Water Reclamation Dist of Chicago	\$4,649,117,000	\$530,866,458,606	\$9,866,404	0.0018585%	\$86,406	
Veterans Park District Melrose Park	\$7,548,934	\$3,277,944,612	\$9,866,404	0.3009936%	\$22,722	
Triton Community College 504 (River Grv)	\$93,607,540	\$30,582,901,909	\$9,866,404	0.0322612%	\$30,199	
Leyden HS District 212 (Franklin Park)	\$176,471,976	\$6,812,187,796	\$9,866,404	0.1448346%	\$255,592	
Rhodes School Dist 84 1/2 (River Grove)	\$4,092,131	\$493,487,724	\$9,866,404	1.9993211%	\$81,815	
Village of Melrose Park	\$272,190,029	\$1,595,256,296	\$9,866,404	0.6184839%	\$1,683,452	
Town of Leyden	\$3,695,746	\$9,361,696,612	\$9,866,404	0.1053912%	\$3,895	
Cook County Forest Preserve District	\$517,794,937	\$540,825,167,590	\$9,866,404	0.0018243%	\$9,446	
County of Cook	\$18,759,240,025	\$540,825,167,590	\$9,866,404	0.0018243%	\$342,229	

Total Taxing District Debt Attributed to Your Property: \$2,515,756

Commercial Property: Chicago

Vic Theater

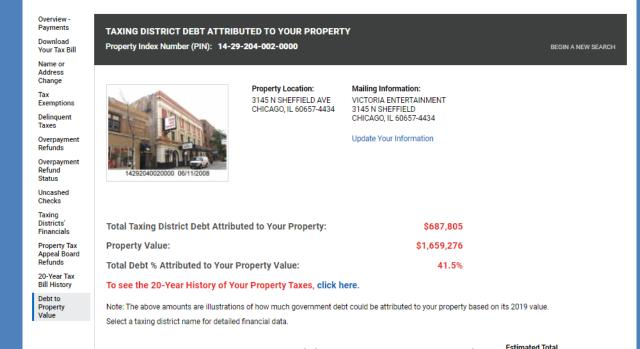
PIN 14-29-204-002-0000

> Total Debt: \$687,805

S MARIA PAPPAS, COOK COUNTY TREASURER

Payments Exemptions Refunds Seniors Your Tax Bill Tax Sale Foreign Language Brochures Forms About The Office News and Video

Your Property Tax Overview



Your Taxing Districts	Total Debts and Liabilities	District Property Value	Property Value	% of Taxing District Debt	Estimated Total Debts and Liabilities to Property	
Metro Water Reclamation Dist of Chicago	\$4,649,117,000	\$530,866,458,606	\$1,659,276	0.0003126%	\$14,531	
Chicago Park District	\$2,532,526,000	\$282,279,034,215	\$1,659,276	0.0005878%	\$14,887	
Board of Education Chicago	\$27,536,280,000	\$282,279,034,215	\$1,659,276	0.0005878%	\$161,862	
Chicago Community College Dist	\$517,170,969	\$282,201,174,059	\$1,659,276	0.0005880%	\$3,041	
City of Chicago	\$73,890,808,000	\$282,279,034,215	\$1,659,276	0.0005878%	\$434,341	
Cook County Forest Preserve District	\$517,794,937	\$540,825,167,590	\$1,659,276	0.0003068%	\$1,589	
County of Cook	\$18,759,240,025	\$540,825,167,590	\$1,659,276	0.0003068%	\$57,554	
	Total	Taxing District Deb	t Attributed to Yo	our Property:	\$687.805	

Commercial Property: Olympia Fields

Olympia Fields Country Club

PIN 31-13-303-043-0000

Total Debt: \$608,093

(3)	MAF	RIA	PA	PPA	S,	COOK CO	DU	ΝΤΥ Τ	FREASURE
Payments	Exemptions	Refunds	Seniors	Your Tax Bill	Tax Sale	Foreign Language Brochures	Forms	About The Office	News and Video
Your Property Tax Overview									
Your P	roperty	Tax	Over	/iew					

Name or Address Change Tax Exemptions Delinquent Taxes Overpayment Refund Overpayment Refund

Download

Status

Uncashed Checks Taxing Districts' Financials Property Tax

Appeal Board Refunds 20-Year Tax Bill History

Debt to Property Value

Your Tax Bill



Property Index Number (PIN): 31-13-303-043-0000

Property Location: 26 TERRACE COLONY OLYMPIA FIELDS, IL 60461-1500 Mailing Information: OLYMPIA FLDS CNTRY CLB 2800 COUNTRY CLUB DR OLYMPIA FLDS, IL 60461-1534

Update Your Information

	Total Taxing District Debt Attributed to Your Property:	\$608,093
ł	Property Value:	\$4,162,720
	Total Debt % Attributed to Your Property Value:	14.6%
	To see the 20-Year History of Your Property Taxes, click here.	

Note: The above amounts are illustrations of how much government debt could be attributed to your property based on its 2019 value. Select a taxing district name for detailed financial data.

Your Taxing Districts	Total Debts and Liabilities	District Property Value	Property Value	% of Taxing District Debt	Estimated Total Debts and Liabilities to Property
South Cook Mosquito Abatement Harvey	\$2,228,058	\$64,987,319,364	\$4,162,720	0.0064054%	\$143
Metro Water Reclamation Dist of Chicago	\$4,649,117,000	\$530,866,458,606	\$4,162,720	0.0007841%	\$36,455
Olympia Fields Park Dist	\$2,655,616	\$453,750,926	\$4,162,720	0.9174020%	\$24,363
Prairie St Comm College 515 (Chgo Hts)	\$35,702,515	\$8,564,099,982	\$4,162,720	0.0486066%	\$17,354
Rich Township High School District 227	\$123,998,530	\$3,594,680,276	\$4,162,720	0.1158022%	\$143,593
Matteson School District 162	\$77,577,080	\$1,377,472,894	\$4,162,720	0.3021998%	\$234,438
Town of Rich	\$3,599,217	\$4,442,250,578	\$4,162,720	0.0937075%	\$3,373
Cook County Forest Preserve District	\$517,794,937	\$540,825,167,590	\$4,162,720	0.0007697%	\$3,985
County of Cook	\$18,759,240,025	\$540,825,167,590	\$4,162,720	0.0007697%	\$144,389
					.

Total Taxing District Debt Attributed to Your Property:

\$608,093

BEGIN A NEW SEARCH

Commercial Property: Chicago

Harper Theater (Hyde Park)

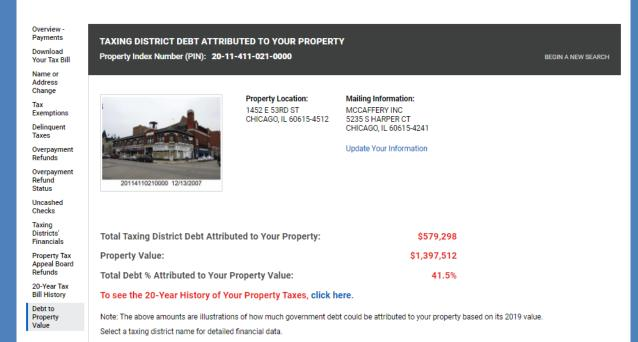
PIN 20-11-411-021-0000

Total Debt: \$579,298

S MARIA PAPPAS, COOK COUNTY TREASURER

Payments Exemptions Refunds Seniors Your Tax Bill Tax Sale Foreign Language Brochures Forms About The Office News and Video

Your Property Tax Overview



Your Taxing Districts	Total Debts and Liabilities	District Property Value	Property Value	% of Taxing District Debt	Estimated Total Debts and Liabilities to Property
Metro Water Reclamation Dist of Chicago	\$4,649,117,000	\$530,866,458,606	\$1,397,512	0.0002633%	\$12,239
Chicago Park District	\$2,532,526,000	\$282,279,034,215	\$1,397,512	0.0004951%	\$12,538
Board of Education Chicago	\$27,536,280,000	\$282,279,034,215	\$1,397,512	0.0004951%	\$136,327
Chicago Community College Dist	\$517,170,969	\$282,201,174,059	\$1,397,512	0.0004952%	\$2,561
City of Chicago	\$73,890,808,000	\$282,279,034,215	\$1,397,512	0.0004951%	\$365,820
Cook County Forest Preserve District	\$517,794,937	\$540,825,167,590	\$1,397,512	0.0002584%	\$1,338
County of Cook	\$18,759,240,025	\$540,825,167,590	\$1,397,512	0.0002584%	\$48,475

Commercial Property: Oak Park

Classic Cinemas -Lake Theatre

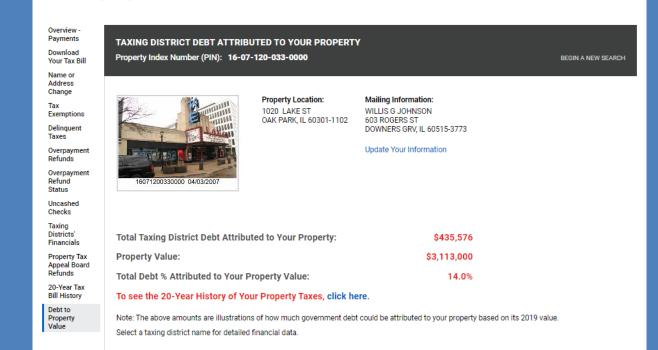
PIN 16-07-120-033-0000

Total Debt: \$435,576

S MARIA PAPPAS, COOK COUNTY TREASURER

Payments Exemptions Refunds Seniors Your Tax Bill Tax Sale Foreign Language Brochures Forms About The Office News and Video

Your Property Tax Overview



Your Taxing Districts	Total Debts and Liabilities	District Property Value	Property Value	% of Taxing District Debt	Estimated Total Debts and Liabilities to Property	
Metro Water Reclamation Dist of Chicago	\$4,649,117,000	\$530,866,458,606	\$3,113,000	0.0005864%	\$27,262	
Oak Park Park District	\$20,050,243	\$6,003,460,075	\$3,113,000	0.0518534%	\$10,397	
Triton Community College 504 (River Grv)	\$93,607,540	\$30,582,901,909	\$3,113,000	0.0101789%	\$9,528	
Oak Park And River Forest HS Dist 200	\$73,403,062	\$7,974,724,053	\$3,113,000	0.0390358%	\$28,653	
Oak Park School District 97	\$137,129,584	\$6,003,460,075	\$3,113,000	0.0518534%	\$71,106	
Village of Oak Park	\$342,154,176	\$6,003,460,075	\$3,113,000	0.0518534%	\$177,419	
Town of Oak Park	\$486,111	\$6,003,460,075	\$3,113,000	0.0518534%	\$252	
Cook County Forest Preserve District	\$517,794,937	\$540,825,167,590	\$3,113,000	0.0005756%	\$2,980	
County of Cook	\$18,759,240,025	\$540,825,167,590	\$3,113,000	0.0005756%	\$107,979	

\$435,576

Residential Property: Chicago

PIN 17-04-435-038-1072

> Total Debt: \$9,288,526

S MARIA PAPPAS, COOK COUNTY TREASURER

Payments Exemptions Refunds Seniors Your Tax Bill Tax Sale Foreign Language Brochures Forms About The Office News and Video

Your Property Tax Overview

Dist City of Chicago

Cook County Forest

Preserve District County of Cook

Overview - Payments	TAXING DISTRICT DEBT A								
Download Your Tax Bill	Property Index Number (PIN):	BE	GIN A NEW SEARCH						
Name or Address Change									
Tax Exemptions		9 W WALT	ONIST 91	ailing Information: VEST WALTON CONDO 1 S DEARBORN ST	MIN				
Delinquent Taxes				ICAGO, IL 60603-5517					
Overpayment Refunds		14	Up	date Your Information					
Overpayment Refund Status									
Uncashed Checks									
Taxing Districts' Financials	Total Taxing District Debt	Attributed to Your	Property:	\$9,28	88,526				
Property Tax Appeal Board	Property Value:			\$22,40	07,870				
Refunds	Total Debt % Attributed to	Total Debt % Attributed to Your Property Value:				41.5%			
20-Year Tax Bill History	To see the 20-Year Histor								
Debt to Property Value	Note: The above amounts are ill	ustrations of how muc	h government debt cou	Ild be attributed to your	property base	d on its 2019 value.			
Value	Select a taxing district name for	detailed financial data	L						
	Your Taxing Districts	Total Debts and Liabilities	District Property Value	Property Value	% of Taxing District Debt	Estimated Total Debts and Liabilities to Property			
	Metro Water Reclamation Dist of Chicago	\$4,649,117,000	\$530,866,458,606	\$22,407,870	0.0042210%	\$196,239)		
	Chicago Park District	\$2,532,526,000	\$282,279,034,215	\$22,407,870	0.0079382%	\$201,037	7		
	Board of Education Chicago	\$27,536,280,000	\$282,279,034,215	\$22,407,870	0.0079382%	\$2,185,885	5		
	Chicago Community College	\$517,170,969	\$282,201,174,059	\$22,407,870	0.0079404%	\$41,065	5		

\$282,279,034,215

\$540,825,167,590

\$540,825,167,590

Total Taxing District Debt Attributed to Your Property:

\$22,407,870 0.0079382%

\$22,407,870 0.0041433%

\$22,407,870 0.0041433%

To read Treasurer Pappas' Debt Study and use the interactive map, click here.

\$73,890,808,000

\$18,759,240,025

\$517,794,937

\$5,865,599

\$21,454

\$777,247 \$9,288,526

Residential Property: Glencoe

PIN 05-06-201-085-0000

Total Debt: \$1,413,288

MARIA PAPPAS, COOK COUNTY TREASURER (\mathbf{P})

Payments Exemptions Refunds Seniors Your Tax Bill Tax Sale Foreign Language Brochures Forms About The Office News and Video

TAXING DISTRICT DEBT ATTRIBUTED TO YOUR PROPERTY

Property Index Number (PIN): 05-06-201-085-0000

Your Property Tax Overview

Overview -Payments Download Your Tax Bill Name or Address

Change

Checks Taxing Districts' Financials Property Tax Appeal Board Refunds 20-Year Tax Bill History

Debt to Property Value

Tax

Exemptions Delinquent Taxes Overpayment Refunds Overpayment Refund Status Uncashed



Property Location: 50 GLADE RD GLENCOE, IL 60022-1305 Mailing Information: 50 GLADE LLC 540 N DEARBORN 101043 CHICAGO, IL 60610-1077

Update Your Information

Total Taxing District Debt Attributed to Your Property:	\$1,413,288
Property Value:	\$16,067,290
Total Debt % Attributed to Your Property Value:	8.8%
To see the 20-Year History of Your Property Taxes, click here.	

Note: The above amounts are illustrations of how much government debt could be attributed to your property based on its 2019 value. Select a taxing district name for detailed financial data.

Your Taxing Districts	Total Debts and Liabilities	District Property Value	Property Value	% of Taxing District Debt	Estimated Total Debts and Liabilities to Property
North Shore Mosq Abatement Northfield	\$75,696	\$59,927,255,349	\$16,067,290	0.0268113%	\$20
Metro Water Reclamation Dist of Chicago	\$4,649,117,000	\$530,866,458,606	\$16,067,290	0.0030266%	\$140,711
Glencoe Park District	\$16,075,636	\$3,273,279,264	\$16,067,290	0.4908622%	\$78,909
Oakton College Dist Skokie Des Plaines	\$93,941,502	\$82,639,469,471	\$16,067,290	0.0194426%	\$18,265
New Trier High School 203 (Winnetka)	\$111,617,124	\$19,516,330,183	\$16,067,290	0.0823274%	\$91,891
Glencoe School District 35	\$32,395,941	\$3,235,144,560	\$16,067,290	0.4966483%	\$160,894
Village of Glencoe	\$72,676,142	\$3,340,149,364	\$16,067,290	0.4810351%	\$349,598
Town of New Trier	\$336,804	\$17,908,834,245	\$16,067,290	0.0897171%	\$302
Cook County Forest Preserve District	\$517,794,937	\$540,825,167,590	\$16,067,290	0.0029709%	\$15,383
County of Cook	\$18,759,240,025	\$540,825,167,590	\$16,067,290	0.0029709%	\$557,315

\$1,413,288 Total Taxing District Debt Attributed to Your Property:

To read Treasurer Pappas' Debt Study and use the interactive map, click here.

BEGIN A NEW SEARCH

Residential Property: Chicago

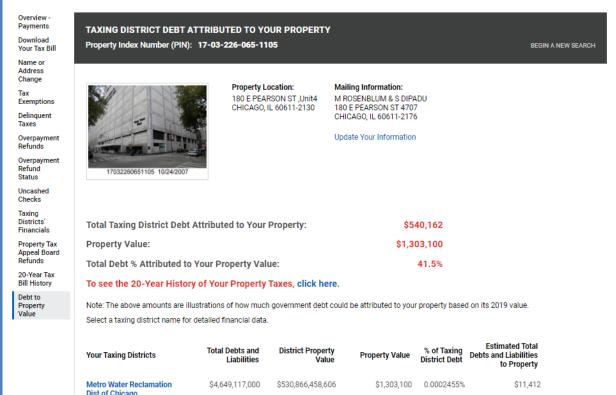
PIN 17-03-226-065-1105

> Total Debt: \$540,162

S MARIA PAPPAS, COOK COUNTY TREASURER

Payments Exemptions Refunds Seniors Your Tax Bill Tax Sale Foreign Language Brochures Forms About The Office News and Video

Your Property Tax Overview



Your Taxing Districts	Total Debts and Liabilities	District Property Value	Property Value	% of Taxing District Debt	Estimated Total Debts and Liabilities to Property
Metro Water Reclamation Dist of Chicago	\$4,649,117,000	\$530,866,458,606	\$1,303,100	0.0002455%	\$11,412
Chicago Park District	\$2,532,526,000	\$282,279,034,215	\$1,303,100	0.0004616%	\$11,691
Board of Education Chicago	\$27,536,280,000	\$282,279,034,215	\$1,303,100	0.0004616%	\$127,117
Chicago Community College Dist	\$517,170,969	\$282,201,174,059	\$1,303,100	0.0004618%	\$2,388
City of Chicago	\$73,890,808,000	\$282,279,034,215	\$1,303,100	0.0004616%	\$341,106
Cook County Forest Preserve District	\$517,794,937	\$540,825,167,590	\$1,303,100	0.0002409%	\$1,248
County of Cook	\$18,759,240,025	\$540,825,167,590	\$1,303,100	0.0002409%	\$45,200
	T -4-1	T			4540.460

Total Taxing District Debt Attributed to Your Property:

\$540,162

Residential Property: Hodgkins

PIN 18-22-112-014-0000

> **Total Debt:** \$127,436

MARIA PAPPAS, COOK COUNTY TREASURER (\mathbf{P})

Payments Exemptions Refunds Seniors Your Tax Bill Tax Sale Foreign Language Brochures Forms About The Office News and Video

Your Property Tax Overview

Overview -Payments TAXING DISTRICT DEBT ATTRIBUTED TO YOUR PROPERTY Download Property Index Number (PIN): 18-22-112-014-0000 Your Tax Bill Name or Address Change Tax Exemptions Delinquent Taxes Overpayment Refunds Overpayment Refund Status Uncashed Checks Taxing Districts' Financials

Property Tax Appeal Board Refunds 20-Year Tax Bill History

Debt to Property Value



Property Location: 6606 KANE AVE HODGKINS, IL 60525-7620

Mailing Information: PATRICIA ZAVALZA 6606 KAVE AVE HODGKINS, IL 00000-0000

Update Your Information

Total Taxing District Debt Attributed to Your Property:	\$127,436
Property Value:	\$496,300
Total Debt % Attributed to Your Property Value:	25.7%
To soo the 20-Vear History of Your Preparty Taxes, click here	

To see the 20-Year History of Your Property Taxes, click here.

Note: The above amounts are illustrations of how much government debt could be attributed to your property based on its 2019 value. Select a taxing district name for detailed financial data.

Your Taxing Districts	Total Debts and Liabilities	District Property Value	Property Value	% of Taxing District Debt	Estimated Total Debts and Liabilities to Property
Metro Water Reclamation Dist of Chicago	\$4,649,117,000	\$530,866,458,606	\$496,300	0.0000935%	\$4,346
Pleasantview FD (La Grange Burr Rdg)	\$42,557,032	\$3,415,266,712	\$496,300	0.0145318%	\$6,184
Hodgkins Park District	\$70,000	\$244,368,932	\$496,300	0.2030946%	\$142
Dupage Comm College 502 (Roselle)	\$315,374,696	\$11,772,441,810	\$496,300	0.0042158%	\$13,295
Lyons Township High School District 204	\$78,029,805	\$10,768,461,270	\$496,300	0.0046088%	\$3,596
La Grange School District 105	\$43,467,898	\$1,594,548,814	\$496,300	0.0311248%	\$13,529
Village of Hodgkins	\$47,459,367	\$343,407,798	\$496,300	0.1445221%	\$68,589
Town of Lyons	\$1,754,284	\$13,431,948,118	\$496,300	0.0036949%	\$65
Cook County Forest Preserve District	\$517,794,937	\$540,825,167,590	\$496,300	0.0000918%	\$475
County of Cook	\$18,759,240,025	\$540,825,167,590	\$496,300	0.0000918%	\$17,215
	Total	Taxing District Deb	t Attributed to Yo	ur Property:	\$127,436

To read Treasurer Pappas' Debt Study and use the interactive map, click here.

BEGIN A NEW SEARCH

Residential Property: Cicero

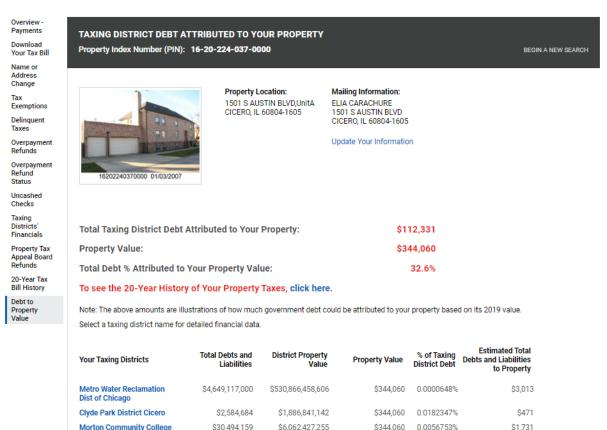
PIN 16-20-224-037-0000

> Total Debt: \$112,331

S MARIA PAPPAS, COOK COUNTY TREASURER

Payments Exemptions Refunds Seniors Your Tax Bill Tax Sale Foreign Language Brochures Forms About The Office News and Video

Your Property Tax Overview



Clyde Park District Cicero	\$2,584,684	\$1,886,841,142	\$344,060	0.0182347%	\$471	
Morton Community College 527 (Cicero)	\$30,494,159	\$6,062,427,255	\$344,060	0.0056753%	\$1,731	
J Sterling Morton HS 201 (Berwyn/Cicero)	\$196,822,029	\$6,062,427,255	\$344,060	0.0056753%	\$11,170	
Cicero School District 99	\$50,774,793	\$2,366,034,782	\$344,060	0.0145416%	\$7,383	
Town of Cicero	\$519,636,944	\$2,343,200,794	\$344,060	0.0146833%	\$76,300	
Cook County Forest Preserve District	\$517,794,937	\$540,825,167,590	\$344,060	0.0000636%	\$329	
County of Cook	\$18,759,240,025	\$540,825,167,590	\$344,060	0.0000636%	\$11,934	

Total Taxing District Debt Attributed to Your Property:

\$112,331

Residential Property: Chicago

PIN 19-15-318-032-0000

> Total Debt: \$111,737

S MARIA PAPPAS, COOK COUNTY TREASURER

Payments Exemptions Refunds Seniors Your Tax Bill Tax Sale Foreign Language Brochures Forms About The Office News and Video

Your Property Tax Overview

Board of Education Chicago

Chicago Community College

Cook County Forest

Preserve District

County of Cook

Dist City of Chicago

Overview - Payments	TAXING DISTRICT DEBT A	TTRIBUTED TO YO							
Download Your Tax Bill	Property Index Number (PIN):					BEG	IN A NEW SEARCH		
Name or Address Change		Property L	ocation: N	Mailing Information:					
Tax Exemptions		6152 S KO	LMAR AVE S	YLVIA TORRES 152 S KOLMAR AV					
Delinquent Taxes				CHICAGO, IL 60629-5434					
Overpayment Refunds		4	U	Ipdate Your Information					
Overpayment Refund Status	19153180320000 10/03/2007								
Uncashed Checks									
Taxing Districts' Financials	Total Taxing District Debt Attributed to Your Property: \$111,737								
Property Tax Appeal Board	Property Value:			\$269,550					
Refunds	Total Debt % Attributed to	Your Property Val	ue:	41.5%					
20-Year Tax Bill History	To see the 20-Year Histor	y of Your Property	Taxes, click here	e.					
Debt to Property	Note: The above amounts are ill	ustrations of how much	n government debt co	ould be attributed to you	r property based	l on its 2019 value.			
Value	Select a taxing district name for	detailed financial data							
	Your Taxing Districts	Total Debts and Liabilities	District Property Value		% of Taxing District Debt	Estimated Total Debts and Liabilities to Property			
	Sw Home Equity Assurance Chicago	\$67,811	\$10,440,256,618	\$269,550	0.0025818%	\$2			
	Metro Water Reclamation Dist of Chicago	\$4,649,117,000	\$530,866,458,606	\$269,550	0.0000508%	\$2,361			
	Chicago Park District	\$2,532,526,000	\$282,279,034,215	\$269,550	0.0000955%	\$2,418			

\$282,279,034,215

\$282,201,174,059

\$282,279,034,215

\$540,825,167,590

\$540,825,167,590

Total Taxing District Debt Attributed to Your Property:

\$269,550 0.0000955%

\$269,550

\$269,550

\$269,550

\$269,550

0.0000955%

0.0000955%

0.0000498%

0.0000498%

\$26,295

\$70,559

\$258

\$9,350

\$111,737

\$494

\$27,536,280,000

\$73,890,808,000

\$18,759,240,025

\$517,794,937

\$517,170,969

Residential Property: Norridge

PIN 12-11-416-013-0000

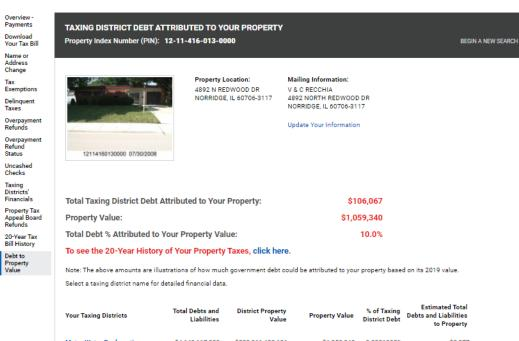
> **Total Debt:** \$106,067

MARIA PAPPAS, COOK COUNTY TREASURER

Payments Exemptions Refunds Seniors Your Tax Bill Tax Sale Foreign Language Brochures Forms About The Office News and Video

Your Property Tax Overview

Tax



	Liabilities	value		District Debt	to Property	
Metro Water Reclamation Dist of Chicago	\$4,649,117,000	\$530,866,458,606	\$1,059,340	0.0001995%	\$9,277	
Norwood Park Fire Prot Dist Harwood Hts	\$26,345,544	\$2,968,942,890	\$1,059,340	0.0356807%	\$9,400	
Eisenhower Pub Library Dist Harwood Hts	\$6,262,342	\$2,801,259,920	\$1,059,340	0.0378166%	\$2,368	
Norridge Park District	\$2,376,644	\$2,002,719,086	\$1,059,340	0.0528951%	\$1,257	
Triton Community College 504 (River Grv)	\$93,607,540	\$30,582,901,909	\$1,059,340	0.0034638%	\$3,242	
Ridgewood Comm HS Dist 234 (Norridge)	\$43,231,192	\$2,303,778,856	\$1,059,340	0.0459827%	\$19,879	
Norridge School District 80	\$404,242	\$1,575,341,238	\$1,059,340	0.0672451%	\$272	
Village of Norridge	\$39,287,881	\$1,840,535,738	\$1,059,340	0.0575561%	\$22,613	
Cook County Forest Preserve District	\$517,794,937	\$540,825,167,590	\$1,059,340	0.0001959%	\$1,014	
County of Cook	\$18,759,240,025	\$540,825,167,590	\$1,059,340	0.0001959%	\$36,745	
					*	1

Total Taxing District Debt Attributed to Your Property:

\$106,067

Residential Property: Winnetka

PIN 05-17-417-020-0000

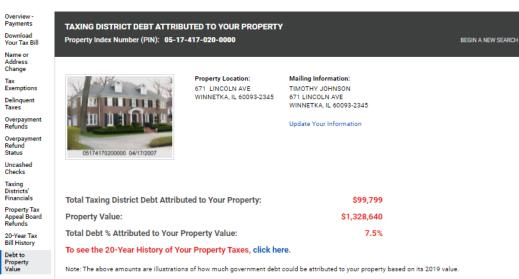
> **Total Debt:** \$99,799

MARIA PAPPAS, COOK COUNTY TREASURER (\mathbf{P})

Payments Exemptions Refunds Seniors Your Tax Bill Tax Sale Foreign Language Brochures Forms About The Office News and Video

Your Property Tax Overview

Tax



Select a taxing district name for detailed financial data.

Your Taxing Districts	Total Debts and Liabilities	District Property Value	Property Value	% of Taxing District Debt	Estimated Total Debts and Liabilities to Property
North Shore Mosq Abatement Northfield	\$75,696	\$59,927,255,349	\$1,328,640	0.0022171%	\$2
Metro Water Reclamation Dist of Chicago	\$4,649,117,000	\$530,866,458,606	\$1,328,640	0.0002503%	\$11,636
Winnetka-Northfield Public Library Dist	\$2,382,616	\$6,729,020,592	\$1,328,640	0.0197449%	\$470
Winnetka Park District	\$19,714,587	\$5,427,578,626	\$1,328,640	0.0244794%	\$4,826
Oakton College Dist Skokie Des Plaines	\$93,941,502	\$82,639,469,471	\$1,328,640	0.0016078%	\$1,510
New Trier High School 203 (Winnetka)	\$111,617,124	\$19,516,330,183	\$1,328,640	0.0068078%	\$7,599
Winnetka Public School District 36	\$37,838,547	\$5,013,112,484	\$1,328,640	0.0265033%	\$10,028
Village of Winnetka	\$63,309,611	\$5,146,405,910	\$1,328,640	0.0258169%	\$16,345
Town of New Trier	\$336,804	\$17,908,834,245	\$1,328,640	0.0074189%	\$25
Cook County Forest Preserve District	\$517,794,937	\$540,825,167,590	\$1,328,640	0.0002457%	\$1,272
County of Cook	\$18,759,240,025	\$540,825,167,590	\$1,328,640	0.0002457%	\$46,086

Total Taxing District Debt Attributed to Your Property: \$99,799

Residential Property: Homewood

PIN 28-36-413-016-0000

> **Total Debt:** \$86,186

MARIA PAPPAS, COOK COUNTY TREASURER (\mathbf{P})

Payments Exemptions Refunds Seniors Your Tax Bill Tax Sale Foreign Language Brochures Forms About The Office News and Video

Your Property Tax Overview

Overview -

Payments

Download

Name or Address Change

Delinquent

Taxes Overpayment

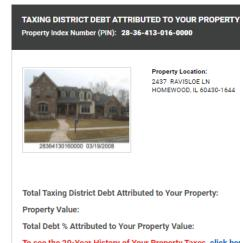
Refunds Overpayment Refund Status

Uncashed Checks Taxing Districts Financials Property Tax Appeal Board Refunds 20-Year Tax Bill History

Debt to Property Value

Tax Exemptions

Your Tax Bill



Mailing Information: JOHN & THERESE GREGORI 2437 RAVISLOE LANE HOMEWOOD, IL 60430-1644

Update Your Information

Total Taxing District Debt Attributed to Your Property:	\$86,186
Property Value:	\$586,970
Total Debt % Attributed to Your Property Value:	14.7%
To one the OO Meer History of Veyr Dreparty Taylog aligh have	

To see the 20-Year History of Your Property Taxes, click here.

Note: The above amounts are illustrations of how much government debt could be attributed to your property based on its 2019 value. Select a taxing district name for detailed financial data.

Your Taxing Districts	Total Debts and Liabilities	District Property Value	Property Value	% of Taxing District Debt	Estimated Total Debts and Liabilities to Property
South Cook Mosquito Abatement Harvey	\$2,228,058	\$64,987,319,364	\$586,970	0.0009032%	\$20
Thorn Creek Basin Sanitary Dist Chgo Hts	\$9,285,974	\$3,093,636,474	\$586,970	0.0189735%	\$1,762
Homewood Public Library	\$1,926,902	\$1,233,877,738	\$586,970	0.0475712%	\$917
Homewood Flossmoor Park District	\$22,047,166	\$2,122,918,100	\$586,970	0.0276492%	\$6,096
Prairie St Comm College 515 (Chgo Hts)	\$35,702,515	\$8,564,099,982	\$586,970	0.0068538%	\$2,447
Homewood-Flossmoor Community HS Dist 233	\$20,965,981	\$2,574,169,014	\$586,970	0.0228023%	\$4,781
Homewood School District 153	\$14,662,391	\$1,030,523,964	\$586,970	0.0569584%	\$8,351
Village of Homewood	\$85,921,871	\$1,233,877,738	\$586,970	0.0475712%	\$40,874
Town of Bremen	\$162,845	\$6,128,519,878	\$586,970	0.0095777%	\$16
Cook County Forest Preserve District	\$517,794,937	\$540,825,167,590	\$586,970	0.0001085%	\$562
County of Cook	\$18,759,240,025	\$540,825,167,590	\$586,970	0.0001085%	\$20,360

Total Taxing District Debt Attributed to Your Property: \$86,186

BEGIN A NEW SEARCH

Office of Cook County Treasurer Maria Pappas

<u>PART II</u> - DEBT TO PROPERTY VALUE BY REGION

Debt to Property Value – Cities and Villages

Comparing total property value to overall debt in cities and villages gives property owners a sense of whether their local governments are overburdened by borrowing.

A higher percentage of debt to total property value tends to result in higher property taxes and could be a sign that property taxpayers could face future tax increases.

Some municipalities, however, may be better equipped to handle relatively higher debt without increasing property taxes because they have stronger local economies, such as the Village of Rosemont.

City / Village	Debt on \$100k Property	Debt to Property Value	Tax Billed per \$100k of Residential Property Value	Tax Billed per \$100k of Commercial Property Value	Total Property Value within City / Village	Total Debt of All Local Governments Located within City / Village	Table 1 of 5
Rosemont	\$48,139	48.1%	\$2,370	\$6,577	\$1,554,973,642	\$748,550,055	
Riverdale	\$46,554	46.6%	\$5,791	\$16,698	\$335,253,494	\$156,074,933	
Chicago	\$41,452	41.5%	\$1,786	\$4,062	\$282,279,034,215	\$117,010,973,179	
McCook	\$40,477	40.5%	\$3,941	\$10,057	\$213,984,764	\$86,614,949	
Calumet City	\$37,799	37.8%	\$4,707	\$15,474	\$1,228,116,857	\$464,216,568	
Bridgeview	\$37,564	37.6%	\$3,111	\$9,486	\$1,171,237,004	\$439,965,820	
Park Forest	\$34,009	34.0%	\$6,558	\$17,469	\$482,870,324	\$164,218,907	
Chicago Heights	\$31,351	31.4%	\$4,024	\$13,422	\$1,099,396,712	\$344,668,539	
Cicero	\$30,289	30.3%	\$3,540	\$10,595	\$2,343,200,794	\$709,729,574	
Bellwood	\$30,013	30.0%	\$3,743	\$13,218	\$817,224,832	\$245,275,656	
Ford Heights	\$29,881	29.9%	\$5,602	\$12,759	\$39,186,590	\$11,709,333	
Bartlett	\$29,623	29.6%	\$2,849	\$6,967	\$1,498,777,110	\$443,978,199	
Bedford Park	\$28,837	28.8%	\$3,594	\$9,844	\$651,980,786	\$188,012,286	
Hodgkins	\$25,806	25.8%	\$2,487	\$7,018	\$343,407,798	\$88,620,280	
Melrose Park	\$25,611	25.6%	\$2,641	\$8,125	\$1,595,256,296	\$408,554,340	
North Riverside	\$24,469	24.5%	\$2,188	\$7,115	\$714,067,151	\$174,727,614	
Forest View	\$24,394	24.4%	\$3,261	\$9,770	\$108,481,064	\$26,462,454	
Dolton	\$24,322	24.3%	\$4,915	\$17,349	\$758,232,350	\$184,419,167	
Stone Park	\$24,249	24.2%	\$3,873	\$11,120	\$143,653,922	\$34,834,516	
Hoffman Estates	\$24,033	24.0%	\$2,478	\$5,828	\$5,455,343,428	\$1,311,082,107	
Berwyn	\$23,886	23.9%	\$3,384	\$8,881	\$2,645,917,649	\$632,005,156	
Hillside	\$23,155	23.2%	\$3,109	\$9,281	\$607,100,546	\$140,573,539	
Hazel Crest	\$22,653	22.7%	\$4,437	\$14,272	\$542,639,670	\$122,922,288	
Sauk Village	\$22,494	22.5%	\$3,076	\$8,704	\$361,723,916	\$81,367,968	
Lansing	\$22,180	22.2%	\$3,792	\$12,118	\$1,402,361,917	\$311,050,602	



City / Village	Debt on \$100k Property	Debt to Property Value	Tax Billed per \$100k of Residential Property Value	Tax Billed per \$100k of Commercial Property Value	Total Property Value within City / Village	Total Debt of All Local Governments Located within City / Village	Table 2 of 5
Lyons	\$22,171	22.2%	\$2,919	\$7,992	\$591,689,614	\$131,181,354	
South Chicago Heights	\$21,829	21.8%	\$2,724	\$8,646	\$205,544,762	\$44,868,685	
Maywood	\$21,732	21.7%	\$4,321	\$13,272	\$879,480,226	\$191,128,004	
Olympia Fields	\$21,717	21.7%	\$3,943	\$12,034	\$487,529,579	\$105,875,614	
Hanover Park	\$21,448	21.4%	\$2,642	\$6,770	\$1,142,754,772	\$245,097,462	
Matteson	\$21,383	21.4%	\$4,060	\$11,077	\$1,314,010,356	\$280,978,980	
Franklin Park	\$20,653	20.7%	\$2,677	\$8,371	\$1,924,668,222	\$397,493,016	
Countryside	\$20,476	20.5%	\$1,906	\$5,360	\$807,034,068	\$165,246,876	
Harvey	\$20,270	20.3%	\$5,008	\$16,803	\$684,642,706	\$138,775,438	
Robbins	\$20,160	20.2%	\$3,077	\$7,921	\$141,597,036	\$28,546,641	
Berkeley	\$19,530	19.5%	\$3,097	\$9,887	\$325,399,126	\$63,549,788	
Markham	\$19,523	19.5%	\$4,762	\$17,065	\$481,852,302	\$94,072,899	
Streamwood	\$19,488	19.5%	\$2,610	\$7,478	\$3,051,380,106	\$594,638,022	
Broadview	\$18,723	18.7%	\$2,772	\$9,020	\$606,204,970	\$113,502,679	
Country Club Hills	\$18,648	18.6%	\$5,116	\$14,420	\$731,631,378	\$136,431,417	
Stickney	\$18,546	18.5%	\$3,096	\$8,770	\$360,416,056	\$66,841,729	
Richton Park	\$18,318	18.3%	\$4,006	\$8,649	\$597,335,250	\$109,417,146	
Alsip	\$18,059	18.1%	\$2,938	\$9,038	\$1,456,020,344	\$262,937,693	
Oak Lawn	\$17,588	17.6%	\$2,718	\$8,068	\$4,246,760,389	\$746,915,835	
Blue Island	\$17,481	17.5%	\$3,356	\$8,894	\$844,368,230	\$147,603,284	
Steger	\$17,330	17.3%	\$2,590	\$7,081	\$222,010,172	\$38,474,852	
Summit	\$17,306	17.3%	\$3,540	\$10,457	\$490,808,950	\$84,940,473	
Glenwood	\$17,197	17.2%	\$3,895	\$12,147	\$426,876,460	\$73,410,627	
Lemont	\$17,143	17.1%	\$2,032	\$4,952	\$2,343,163,740	\$401,683,118	
Burbank	\$16,063	16.1%	\$2,726	\$8,161	\$1,784,959,554	\$286,716,489	



City / Village	Debt on \$100k Property	Debt to Property Value	Tax Billed per \$100k of Residential Property Value	Tax Billed per \$100k of Commercial Property Value	Total Property Value within City / Village	Total Debt of All Local Governments Located within City / Village	Table 3 of 5
Worth	\$15,831	15.8%	\$3,037	\$7,568	\$597,386,412	\$94,569,350	
Brookfield	\$15,788	15.8%	\$3,069	\$8,321	\$1,535,624,135	\$242,442,239	
Midlothian	\$15,610	15.6%	\$3,228	\$9,430	\$768,021,441	\$119,887,851	
Schiller Park	\$15,527	15.5%	\$2,521	\$7,400	\$1,056,131,592	\$163,983,740	
Buffalo Grove	\$15,441	15.4%	\$2,506	\$7,082	\$1,414,707,818	\$218,443,060	
Northlake	\$15,186	15.2%	\$2,749	\$8,919	\$956,249,294	\$145,217,498	
Forest Park	\$15,150	15.1%	\$2,921	\$6,771	\$1,179,875,729	\$178,750,663	
Chicago Ridge	\$15,018	15.0%	\$2,849	\$8,061	\$865,815,391	\$130,032,007	
Justice	\$14,617	14.6%	\$2,803	\$5,436	\$632,750,538	\$92,490,644	
River Grove	\$14,563	14.6%	\$2,583	\$7,183	\$787,495,754	\$114,681,855	
Homewood	\$14,560	14.6%	\$3,645	\$11,723	\$1,233,877,738	\$179,653,984	
Lynwood	\$14,384	14.4%	\$3,192	\$6,216	\$525,107,852	\$75,529,582	
Burnham	\$14,233	14.2%	\$4,433	\$14,621	\$137,831,864	\$19,617,340	
Crestwood	\$14,102	14.1%	\$2,285	\$7,871	\$939,980,517	\$132,558,724	
Oak Park	\$13,992	14.0%	\$3,364	\$6,275	\$6,003,460,075	\$840,015,738	
Willow Springs	\$13,607	13.6%	\$2,542	\$7,217	\$733,674,390	\$99,832,703	
South Barrington	\$13,316	13.3%	\$2,061	\$5,535	\$1,595,298,356	\$212,435,014	
Schaumburg	\$13,096	13.1%	\$2,247	\$5,930	\$10,189,856,538	\$1,334,462,949	
La Grange	\$13,013	13.0%	\$2,465	\$5,425	\$2,495,226,574	\$324,704,940	
Oak Forest	\$12,779	12.8%	\$3,240	\$8,945	\$1,752,585,251	\$223,970,826	
Barrington	\$12,760	12.8%	\$1,943	\$4,876	\$1,105,724,938	\$141,089,520	
Calumet Park	\$12,539	12.5%	\$3,523	\$11,228	\$286,391,446	\$35,909,229	
Elk Grove Village	\$12,435	12.4%	\$2,136	\$5,865	\$5,478,097,938	\$681,217,444	
South Holland	\$12,264	12.3%	\$3,896	\$13,651	\$1,239,899,658	\$152,060,672	
Palos Hills	\$12,116	12.1%	\$2,451	\$6,264	\$1,374,359,462	\$166,523,431	



City / Village	Debt on \$100k Property	Debt to Property Value	Tax Billed per \$100k of Residential Property Value	Tax Billed per \$100k of Commercial Property Value	Total Property Value within City / Village	Total Debt of All Local Governments Located within City / Village	Table 4 of 5
Westchester	\$12,115	12.1%	\$2,217	\$6,553	\$1,845,527,956	\$223,578,990	
Rolling Meadows	\$12,002	12.0%	\$2,443	\$6,386	\$2,672,596,266	\$320,770,270	
Niles	\$11,881	11.9%	\$1,902	\$5,463	\$4,100,704,074	\$487,196,082	
La Grange Park	\$11,876	11.9%	\$2,512	\$4,814	\$1,472,525,442	\$174,869,874	
Posen	\$11,864	11.9%	\$2,819	\$8,967	\$230,929,480	\$27,398,229	
Wheeling	\$11,788	11.8%	\$2,602	\$6,693	\$3,485,760,334	\$410,915,370	
Western Springs	\$11,715	11.7%	\$2,156	\$5,109	\$2,703,265,572	\$316,695,191	
Phoenix	\$11,614	11.6%	\$4,927	\$13,998	\$44,662,118	\$5,186,981	
Indian Head Park	\$11,268	11.3%	\$2,067	\$5,262	\$562,944,356	\$63,431,159	
Mount Prospect	\$11,239	11.2%	\$2,293	\$5,558	\$6,332,370,206	\$711,718,407	
Thornton	\$11,199	11.2%	\$3,594	\$13,634	\$141,340,092	\$15,829,361	
Des Plaines	\$11,133	11.1%	\$2,159	\$6,064	\$6,811,206,967	\$758,300,915	
Orland Hills	\$10,961	11.0%	\$2,515	\$5,457	\$508,885,832	\$55,778,162	
Elmwood Park	\$10,940	10.9%	\$2,379	\$6,229	\$2,004,334,472	\$219,276,524	
Harwood Heights	\$10,929	10.9%	\$1,882	\$4,774	\$960,724,182	\$104,995,854	
Flossmoor	\$10,808	10.8%	\$4,368	\$11,686	\$843,682,686	\$91,186,872	
Skokie	\$10,682	10.7%	\$2,273	\$6,202	\$8,225,991,605	\$878,718,324	
Palatine	\$10,662	10.7%	\$2,486	\$5,914	\$7,300,083,164	\$778,340,893	
Evergreen Park	\$10,466	10.5%	\$2,982	\$9,382	\$1,430,018,957	\$149,667,194	
Lincolnwood	\$10,300	10.3%	\$2,283	\$6,106	\$2,162,936,570	\$222,774,583	
Evanston	\$10,253	10.3%	\$2,133	\$4,044	\$11,094,645,682	\$1,137,564,501	
River Forest	\$10,204	10.2%	\$2,843	\$7,048	\$1,971,263,978	\$201,146,849	
Riverside	\$10,073	10.1%	\$3,082	\$6,356	\$1,127,268,631	\$113,548,066	
Norridge	\$10,032	10.0%	\$1,787	\$5,309	\$1,840,535,738	\$184,642,843	
Palos Heights	\$9,984	10.0%	\$2,551	\$7,505	\$1,531,227,506	\$152,881,482	



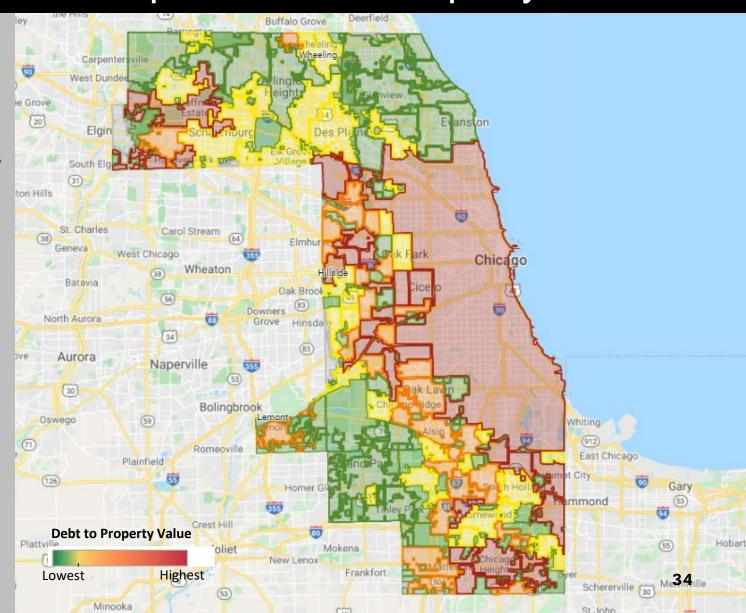
City / Village	Debt on \$100k Property	Debt to Property Value	Tax Billed per \$100k of Residential Property Value	Tax Billed per \$100k of Commercial Property Value	Total Property Value within City / Village	Total Debt of All Local Governments Located within City / Village	Table 5 of 5
Tinley Park	\$9,813	9.8%	\$2,856	\$7,878	\$4,266,731,313	\$418,704,635	
Northbrook	\$9,592	9.6%	\$2,025	\$5,080	\$8,427,534,414	\$808,386,235	
Hickory Hills	\$9,471	9.5%	\$2,780	\$7,461	\$1,034,580,724	\$97,983,188	
Wilmette	\$9,443	9.4%	\$2,140	\$4,711	\$7,019,729,863	\$662,854,532	
East Hazel Crest	\$9,344	9.3%	\$4,131	\$14,108	\$64,183,598	\$5,997,021	
Prospect Heights	\$9,334	9.3%	\$2,500	\$5,875	\$1,556,127,382	\$145,245,741	
Merrionette Park	\$9,249	9.2%	\$2,453	\$7,259	\$117,173,102	\$10,837,522	
Northfield	\$9,152	9.2%	\$1,999	\$4,962	\$1,833,871,610	\$167,828,976	
Hometown	\$9,074	9.1%	\$2,434	\$9,032	\$213,421,738	\$19,366,335	
Park Ridge	\$8,976	9.0%	\$2,315	\$5,436	\$6,506,103,506	\$583,988,906	
Unincorporated	\$8,976	9.0%	\$2,080	\$4,474	\$9,529,713,510	\$855,376,926	
Orland Park	\$8,972	9.0%	\$2,339	\$6,419	\$7,314,548,298	\$656,277,097	
Glencoe	\$8,789	8.8%	\$2,384	\$4,739	\$3,340,149,364	\$293,557,348	
Dixmoor	\$8,741	8.7%	\$3,048	\$9,525	\$93,088,652	\$8,136,774	
Arlington Heights	\$8,677	8.7%	\$2,315	\$5,494	\$10,836,993,665	\$940,318,083	
Morton Grove	\$8,562	8.6%	\$2,315	\$6,434	\$3,237,553,331	\$277,185,185	
Glenview	\$8,341	8.3%	\$1,929	\$4,699	\$10,357,822,058	\$863,970,097	
Golf	\$8,000	8.0%	\$2,267	\$5,960	\$150,488,220	\$12,039,149	
Barrington Hills	\$7,836	7.8%	\$2,211	\$2,302	\$830,188,146	\$65,050,069	
Kenilworth	\$7,682	7.7%	\$2,457	\$4,789	\$1,128,156,554	\$86,660,460	
Winnetka	\$7,514	7.5%	\$2,254	\$4,248	\$5,146,405,910	\$386,702,255	
Palos Park	\$7,235	7.2%	\$2,305	\$5,684	\$841,269,878	\$60,862,767	
Inverness	\$6,885	6.9%	\$2,298	\$6,275	\$1,767,957,702	\$121,731,058	

Population at least 50% Black

Population at least 50% Latino

cookcountytreasurer.com – Interactive Map of Debt to Property Value

This interactive map on the website shows which cities and villages have the highest debt to total property value.



One Village to Village Comparison

Riverdale

In south suburban **Riverdale**, a house with an above-average property value of \$66,970 has a local government <u>debt burden of</u> <u>\$31,800</u> – equal to 48% of the home's property value.

Inverness

In northwest suburban **Inverness**, a house with an average property value of \$583,350 has a local government <u>debt burden of</u> <u>\$37,917</u> – equal to 6.5% of the home's property value.

Debt is a contributing factor to high Riverdale property taxes, which are <u>more</u> <u>than two-and-a-half times higher</u> than in low-debt Inverness. The tax bill on identically valued homes in each village would be <u>252% higher</u> in Riverdale.

13824 S Atlantic Street, Riverdale



PIN 29-04-103-028-0000

2019 Tax Bill: \$3,080.88

Total Debt: \$31,800

Agency Name	Total Debts and Liabilities	Agency Property Value	Property Value	% of Taxing District Debt	Estimated Total Debts and Liabilities to Property
COUNTY OF COOK	\$18,759,240,025	\$540,825,167,590	\$66,970	0.0000120%	\$2,323
FOREST PRESERVE DISTRICT OF COOK COUNTY	\$517,794,937	\$540,825,167,590	\$66,970	0.0000120%	\$64
TOWN THORNTON	\$6,678,889	\$6,501,586,383	\$66,970	0.0010300%	\$69
VILLAGE OF RIVERDALE	\$122,506,088	\$335,253,494	\$66,970	0.0199760%	\$24,472
SCHOOL DISTRICT 148	\$28,505,057	\$595,946,846	\$66,970	0.0112380%	\$3,203
THORNTON TOWNSHIP HIGH SCHOOL 205	\$50,021,417	\$4,172,368,199	\$66,970	0.0016050%	\$803
SOUTH SUBURBAN COLLEGE DISTRICT 510	\$25,798,439	\$11,523,685,352	\$66,970	0.0005810%	\$150
RIVERDALE PARK DISTRICT	\$273,994	\$333,042,152	\$66,970	0.0201090%	\$55
RIVERDALE PUBLIC LIBRARY DISTRICT	\$364,822	\$335,253,494	\$66,970	0.0199760%	\$73
METRO WATER RECLAMATION DIST OF GR CHGO	\$4,649,117,000	\$530,866,458,606	\$66,970	0.0000130%	\$587
SOUTH COOK COUNTY MOSQ ABATEMENT DIST	\$2,228,058	\$64,987,319,364	\$66,970	0.0001030%	\$2

2110 Commons Riding Way, Inverness

PIN 01-13-303-015-0000



2019 Tax Bill: \$11,274.59

Total Debt: \$37,917

Agency Name	Total Debts and Liabilities	Agency Property Value Property Value % of Taxing District Debt		Estimated Total Debts and Liabilities to Property	
BARRINGTON COUNTRYSIDE FIRE PROT DIST	\$637,376	\$2,933,112,488	\$583,350	0.0198880%	\$127
BARRINGTON PUBLIC LIBRARY DISTRICT	\$500,000	\$5,110,914,546	\$583,350	0.0114140%	\$57
COMMUNITY UNIT SCHOOL DISTRICT 220	\$114,517,284	\$4,918,062,380	\$583,350	0.0118610%	\$13,583
COUNTY OF COOK	\$18,759,240,025	\$540,825,167,590	\$583,350	0.0001080%	\$20,234
FOREST PRESERVE DISTRICT OF COOK COUNTY	\$517,794,937	\$540,825,167,590	\$583,350	0.0001080%	\$559
HARPER COMMUNITY COLLEGE DISTRICT 512	\$217,927,355	\$62,103,883,243	\$583,350	0.0009390%	\$2,047
NORTHWEST MOSQUITO ABATEMENT DISTRICT	\$630,071	\$89,535,159,586	\$583,350	0.0006520%	\$4
VILLAGE OF INVERNESS	\$3,958,671	\$1,767,957,702	\$583,350	0.0329960%	\$1,306

One Village to Village Comparison

Calumet City

In south suburban Calumet City, a house with an above-average property value of \$89,360 has a local government <u>debt burden of</u> <u>\$33,029</u> – equal to 37% of the home's property value.

Palos Park

In southwest suburban Palos Park, a house with an average property value of \$365,130 has a local government <u>debt burden of</u> <u>\$25,800</u> – equal to 7.1% of the home's property value.

Debt is a contributing factor to high Calumet City property taxes, which are <u>more than two times higher</u> than in low-debt Winnetka. The tax bill on identically valued homes in each village would be <u>200% higher</u> in Calumet City.

375 Prairie Avenue, Calumet City

PIN 29-12-118-003-0000



2019 Tax Bill: \$6,596.33

Total Debt: \$33,029

Agency Name	Total Debts and Liabilities	Agency Property Value	Agency Property Property Value % of Taxing		Estimated Total Debts and Liabilities to Property
CALUMET MEMORIAL PARK DIST	\$2,400,000	\$1,464,332,279	\$89,360	0.0061020%	\$146
CITY OF CALUMET CITY	\$299,021,563	\$1,228,116,857	\$89,360	0.0072760%	\$21,757
COUNTY OF COOK	\$18,759,240,025	\$540,825,167,590	\$89,360	0.0000170%	\$3,100
FOREST PRESERVE DISTRICT OF COOK COUNTY	\$517,794,937	\$540,825,167,590	\$89,360	0.0000170%	\$86
METRO WATER RECLAMATION DIST OF GR CHGO	\$4,649,117,000	\$530,866,458,606	\$89,360	0.0000170%	\$783
SCHOOL DISTRICT 149	\$60,079,029	\$926,993,456	\$89,360	0.0096400%	\$5,791
SOUTH COOK COUNTY MOSQ ABATEMENT DIST	\$2,228,058	\$64,987,319,364	\$89,360	0.0001380%	\$3
SOUTH SUBURBAN COLLEGE DISTRICT 510	\$25,798,439	\$11,523,685,352	\$89,360	0.0007750%	\$200
THORNTON TOWNSHIP HIGH SCHOOL 205	\$50,021,417	\$4,172,368,199	\$89,360	0.0021420%	\$1,071
TOWN THORNTON	\$6,678,889	\$6,501,586,383	\$89,360	0.0013740%	\$92

12619 S 100TH Ave, Palos Park



PIN 23-28-401-012-0000

2019 Tax Bill: \$8,629.42

Total Debt: \$25,800

Agency Name	Total Debts and Liabilities			% of Taxing District Debt	Estimated Total Debts and Liabilities to Property
COUNTY OF COOK	\$18,759,240,025	\$540,825,167,590	\$365,130	0.0000675%	\$12,665
FOREST PRESERVE DISTRICT OF COOK COUNTY	\$517,794,937	\$540,825,167,590	\$365,130	0.0000675%	\$350
TOWN PALOS	\$534,497	\$5,292,542,276	\$365,130	0.0068990%	\$37
VILLAGE OF PALOS PARK	\$8,812,094	\$841,269,878	\$365,130	0.0434022%	\$3,825
SCHOOL DISTRICT C C 118	\$28,739,628	\$2,976,153,956	\$365,130	0.0122685%	\$3,526
CONSOLIDATED HIGH SCHOOL 230	\$28,897,009	\$16,597,199,937	\$365,130	0.0021999%	\$636
MORAINE VALLEY COMM COLL DISTR 524	\$137,007,647	\$33,788,972,657	\$365,130	0.0010806%	\$1,481
PALOS FIRE PROTECTION DISTRICT	\$409,339	\$2,168,883,788	\$365,130	0.0168349%	\$69
METRO WATER RECLAMATION DIST OF GR CHGO	\$4,649,117,000	\$530,866,458,606	\$365,130	0.0000688%	\$3,198
SOUTH COOK COUNTY MOSQ ABATEMENT DIST	\$2,228,058	\$64,987,319,364	\$365,130	0.0005618%	\$13

One Village to Village Comparison

Cicero

In western suburb of Cicero, a house with an average property value of \$126,220 has a local government <u>debt burden of</u> <u>\$38,200</u> – equal to 30% of the home's property value.

Forest Park

In western suburb of Forest Park, a house with an average property value of \$179,270 has a local government <u>debt burden of</u> <u>\$25,800</u> – equal to 15% of the home's property value.

Debt is a contributing factor to higher property taxes in Cicero, where they are significantly higher than in lower-debt Forest Park. The tax bill on identically valued homes in each village would be <u>21% higher</u> in Cicero.

1212 S 61St Ct, Cicero

PIN 16-20-104-020-0000



2019 Tax Bill: \$4,150.29

Total Debt: \$38,200

Agency Name	Total Debts and Liabilities	Agency Property Value	Agency Property Property Value % of Taxing		Estimated Total Debts and Liabilities to Property
COUNTY OF COOK	\$18,759,240,025	\$540,825,167,590	\$126,220	0.0000233%	\$4,378
FOREST PRESERVE DISTRICT OF COOK COUNTY	\$517,794,937	\$540,825,167,590	\$126,220	0.0000233%	\$121
TOWN OF CICERO	\$463,756,372	\$2,343,200,794	\$126,220	0.0053866%	\$24,981
SCHOOL DISTRICT 99	\$50,774,793	\$2,366,034,782	\$126,220	0.0053347%	\$2,709
BERWYN CICERO STICKNEY HIGH SCHOOL 201	\$196,822,029	\$6,062,427,255	\$126,220	0.0020820%	\$4,098
MORTON COMMUNITY COLLEGE DIST 527	\$30,494,159	\$6,062,427,255	\$126,220	0.0020820%	\$635
CLYDE PARK DISTRICT	\$2,584,684	\$1,886,841,142	\$126,220	0.0066895%	\$173
METRO WATER RECLAMATION DIST OF GR CHGO	\$4,649,117,000	\$530,866,458,606	\$126,220	0.0000238%	\$1,105

7607 Roosevelt Rd, Forest Park



PIN 15-13-315-037-0000

2019 Tax Bill: \$5,104.71

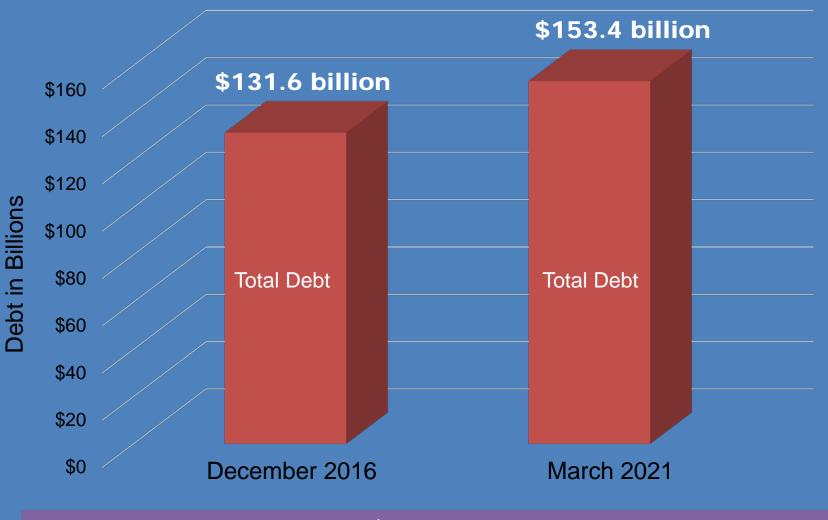
Total Debt: \$27,106

Agency Name	Total Debts and Liabilities	Agency Property Value			Estimated Total Debts and Liabilities to Property
COUNTY OF COOK	\$18,759,240,025	\$540,825,167,590	\$179,270	0.0000331%	\$6,218
FOREST PRESERVE DISTRICT OF COOK COUNTY	\$517,794,937	\$540,825,167,590	\$179,270	0.0000331%	\$172
TOWN PROVISO	\$116,016	\$10,347,111,918	\$179,270	0.0017326%	\$2
VILLAGE OF FOREST PARK	\$96,587,761	\$1,179,875,729	\$179,270	0.0151940%	\$14,676
SCHOOL DISTRICT 91	\$204,436	\$1,180,230,849	\$179,270	0.0151894%	\$31
PROVISO TOWNSHIP HIGH SCHOOL 209	\$124,841,067	\$7,791,596,765	\$179,270	0.0023008%	\$2,872
TRITON COMM COLL DISTR 504	\$93,607,540	\$30,582,901,909	\$179,270	0.0005862%	\$549
FOREST PARK PARK DISTRICT	\$6,642,464	\$1,171,415,633	\$179,270	0.0153037%	\$1,017
METRO WATER RECLAMATION DIST OF GR CHGO	\$4,649,117,000	\$530,866,458,606	\$179,270	0.0000338%	\$1,570

Office of Cook County Treasurer Maria Pappas

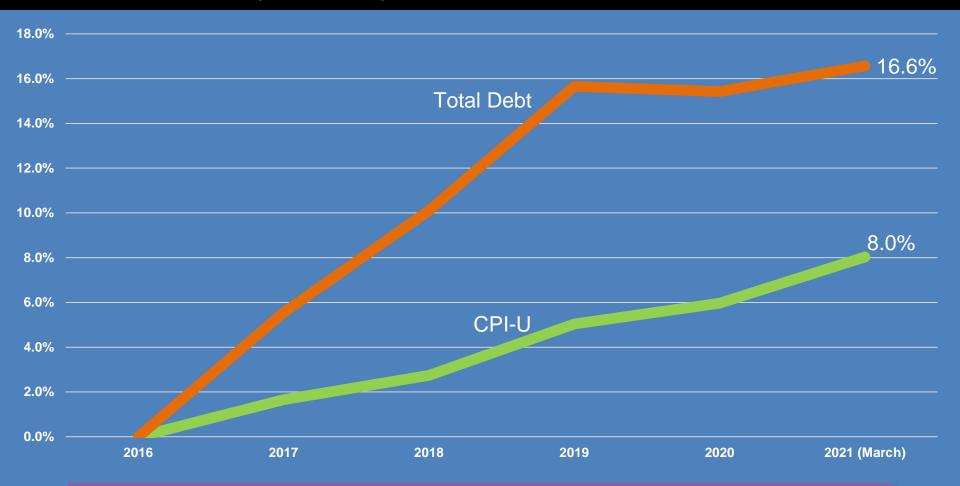
PART III - COUNTYWIDE DEBT

Countywide Debt Growth - 2016 to 2021



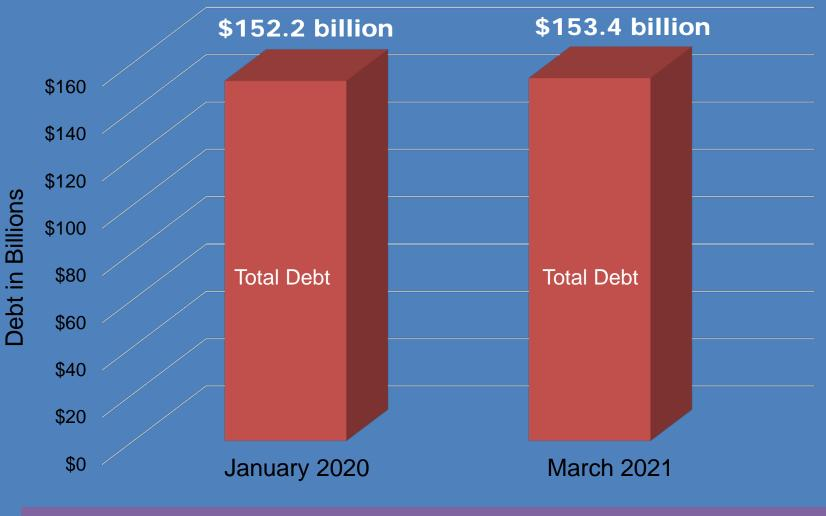
Debt increased by \$21.8 billion, a 16.6% increase.

Changes in Total Debt and Consumer Price Index (CPI-U) Since December 2016



Over the last five years, total debts grew by 16.6%. During the same period, the local consumer price index grew by 8%.

Countywide Debt Growth - 2020 to 2021



Debt increased by \$1.2 billion, a 0.8% increase.

Debt Growth – Suburban Governments

Total government debt in suburbs grew by more than \$1.1 billion, or nearly 4.7%.

Area	As of January 2020	As of March 2021	Increase / (Decrease)
Suburbs*	\$23,841,102,508	\$24,950,209,870	\$1,109,107,362

*Suburban debt figures do not include debt for countywide agencies.

Debt Growth – Chicago

Total local government As of January Increase / As of March 2021 Area debt in 2020 (Decrease) Chicago grew by nearly \$1 Chicago* \$103,483,645,113 \$104,477,137,051 \$993,491,938 billion (less than 1%).

*Chicago debt figures do not include debt for countywide agencies.

Debt Growth – Cook County Governments

Cook County government debt and liabilities decreased by nearly \$1 billion (or 3.8%).

Area	As of January 2020	As of March 2021	Increase / (Decrease)
County of Cook	\$20,023,314,689	\$18,759,240,025	(\$1,264,074,664)
Forest Preserve District	\$413,728,515	\$517,794,937	\$104,066,422
Metro Water Reclamation Dist of Gr Chicago	\$4,445,669,000	\$4,649,117,000	\$203,448,000
Total	\$24,882,712,204	\$23,926,151,962	(\$956,560,242)

The county refinanced its debt and made higher pension fund contributions than required by law.

Taxing District Debt Breakdown – Top 25 Highest Total Debt and Liabilities

Rank	Agency Name	Agency Type	Total Debts And Liabilities	Total Debts And Liabilities minus Pension	Unfunded Pension Liability	Total Pension/OPEB Liability	Total Unfunded Pension/OPEB Liability*	Funded Ratio (Cash Basis)*
1	CITY OF CHICAGO	City	\$73,890,808,000	\$42,103,151,000	\$31,787,657,000	\$42,196,885,000	\$32,616,444,000	22.7%
2	BOARD OF EDUCATION CHICAGO	City	\$27,536,280,000	\$13,408,938,000	\$14,127,342,000	\$27,721,071,511	\$16,682,240,052	39.8%
3	COUNTY OF COOK	County	\$18,759,240,025	\$6,898,027,070	\$11,861,212,955	\$23,257,290,307	\$13,395,266,525	42.4%
4	METRO WATER RECLAMATION DIST OF GR CHICAGO	County	\$4,649,117,000	\$3,404,722,000	\$1,244,395,000	\$2,909,890,000	\$1,377,581,000	52.7%
5	CHICAGO PARK DISTRICT	City	\$2,532,526,000	\$1,227,814,000	\$1,304,712,000	\$1,698,928,000	\$1,356,672,000	20.2%
6	SCHOOL DISTRICT U-46 (ELGIN)	Education	\$703,830,537	\$649,758,213	\$54,072,324	\$383,963,357	\$58,255,306	84.8%
7	VILLAGE OF ROSEMONT	Municipality	\$628,122,515	\$605,669,220	\$22,453,295	\$394,835,779	\$212,302,147	46.2%
8	CITY OF EVANSTON	Municipality	\$529,389,337	\$306,016,933	\$223,372,404	\$710,890,147	\$252,149,643	64.5%
9	FOREST PRESERVE DISTRICT	County	\$517,794,937	\$233,103,051	\$284,691,886	\$540,107,634	\$328,420,280	39.2%
10	CHICAGO COMMUNITY COLLEGE DIST	City	\$517,170,969	\$517,170,969	\$0	\$107,291,401	\$107,291,401	
11	VILLAGE OF SCHAUMBURG	Municipality	\$509,279,246	\$330,620,969	\$178,658,277	\$576,434,335	\$201,601,548	65.0%
12	COMMUNITY UNIT SCHOOL DISTRICT 300 (CARPENTERSVILLE)	Education	\$478,603,814	\$460,283,313	\$18,320,501	\$132,837,376	\$5,720,994	95.7%
13	TOWN OF CICERO	Township	\$463,756,372	\$282,566,778	\$181,189,594	\$551,794,904	\$372,586,339	32.5%
14	CITY OF ELGIN	Municipality	\$446,960,553	\$216,256,383	\$230,704,170	\$679,102,935	\$230,704,170	66.0%
15	VILLAGE OF HOFFMAN ESTATES	Municipality	\$388,469,599	\$274,919,722	\$113,549,877	\$379,156,019	\$133,763,742	64.7%
16	DUPAGE COMMUNITY COLLEGE DISTRICT 502 (ROSELLE, BURR RIDGE)	Education	\$385,508,313	\$385,508,313	\$0	\$101,880,248	\$101,880,248	
17	VILLAGE OF OAK LAWN	Municipality	\$369,076,446	\$194,323,159	\$174,753,287	\$446,442,475	\$207,314,431	53.6%
18	VILLAGE OF OAK PARK	Municipality	\$342,154,176	\$184,478,136	\$157,676,040	\$437,912,547	\$171,911,541	60.7%
19	SCHOOL DISTRICT 54 (SCHAUMBURG)	Education	\$329,884,523	\$301,540,148	\$28,344,375	\$195,270,864	\$35,631,208	81.8%
20	VILLAGE OF BRIDGEVIEW	Municipality	\$323,032,838	\$270,274,604	\$52,758,234	\$129,275,233	\$61,282,572	52.6%
21	VILLAGE OF ELK GROVE	Municipality	\$322,539,831	\$197,999,399	\$124,540,432	\$391,197,233	\$143,285,292	63.4%
22	CITY OF BERWYN	Municipality	\$317,624,528	\$225,853,910	\$91,770,618	\$323,339,995	\$112,133,068	65.3%
23	CITY OF CALUMET CITY	Municipality	\$299,021,563	\$169,538,982	\$129,482,581	\$372,185,188	\$269,298,089	27.6%
24	COMMUNITY CONSOLIDATED SCHOOL DISTRICT 15 (PALATINE)	Education	\$282,674,268	\$255,923,862	\$26,750,406	\$234,184,674	\$116,256,428	50.4%
25	VILLAGE OF NORTHBROOK	Municipality	\$278,594,346	\$172,865,445	\$105,728,901	\$296,852,938	\$105,728,901	64.4%

Funded over 80%

Funded between 50% and 80%

Funded below 50%

Find the full report at cookcountytreasurer.com

As of 3/14/2021

*Unfunded liabilities in this chart are calculated on a cash basis. Individual pension funds often calculate these numbers on an actuarial basis.

Office of Cook County Treasurer Maria Pappas

METHODOLOGY

What the Debt Disclosure Ordinance Does

The <u>Debt Disclosure Ordinance</u>, enacted by the Cook County Board of Commissioners in 2009, requires all local governments in Cook County to report yearly all of their debt - including unfunded pension and post-employment benefit obligations - to the Treasurer's Office.

It also requires local governments to report the number of employees and the number of retirees receiving pension benefits.

Starting this year, each municipal government will have to also report tax increment finance district expenditures to the Treasurer's Office. That data will be analyzed separately.

How We Compared Debt to Property Value

As noted, a new set of analyses was done for this report, so taxpayers could better determine how debt affects them.

The calculations are simple:

For an individual property's share of debt in each taxing district, determine what percentage of the total district property value that property represents. Then, multiply that percentage by the debt in each district.

For an individual property's share of debt in all of their taxing districts, add up the individual debt shares for each taxing district that bills the owner of that property.

Taxpayers can find the amount of local government debt attributed to their property at <u>cookcountytreasurer.com</u>, in the same place they find their tax bills.

Debt & Higher Taxes – The Correlation

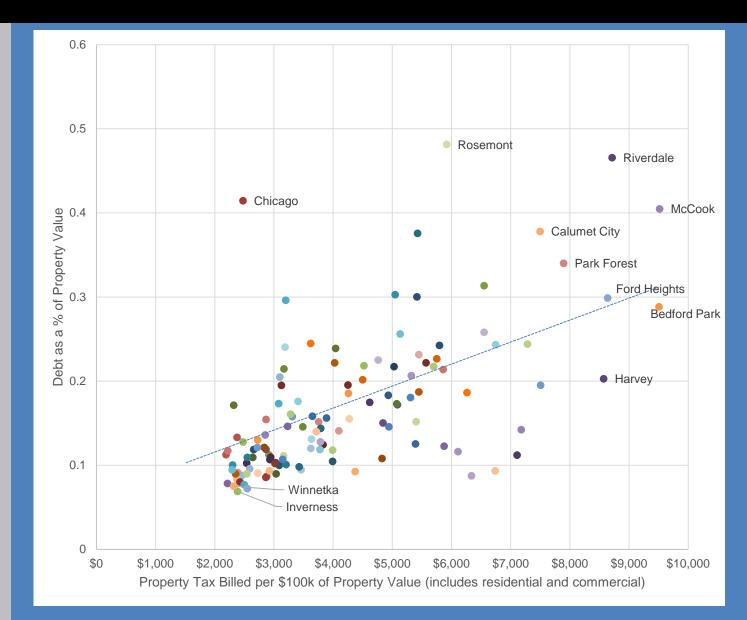
The Treasurer's Office calculated the mathematical correlation between higher local government debt and higher property taxes.

There was a positive correlation of .61 (on a -1 to 1 scale) between higher debt and higher property taxes across Cook County. That indicates that communities with higher debt tend to have higher taxes.

The Correlation Between Debt and Higher Taxes

The Mathematical Correlation Between Percentage Debt to Property Value and Higher Property Taxes is .61.

The colored dots represent municipalities and the line represents the projected increase in taxes as debt rises.



Who Borrows the Money and Enacts the Taxes

There are 547 local governments that set 2,200 different property tax levies across Cook County. The Treasurer's Office does not levy taxes, assess property values or set tax rates. The office sends bills, collects payments and distributes what's collected to the taxing districts.

Local governments – cities, villages, school districts, park districts and the like – decide how much to tax overall by setting the tax levies.

The Assessor's Office values the properties, which determines how the overall taxes are divided.

The Clerk's Office determines the tax rates – or how much per \$100,000 each property owner must pay to ensure collection of the overall levy amount.

Exclusions

Some municipalities that don't fall entirely within Cook County have been excluded from the debt as a percentage of property value calculation due to the lack of complete data on property values in the collar counties.

Those municipalities are:

- Elgin
- Hinsdale
- Burr Ridge
- Roselle
- Oak Brook
- Bensenville
- Deer Park
- Deerfield
- East Dundee
- Elmhurst
- Frankfort
- Homer Glenn
- University Park

Non-responsive Taxing Districts

Out of 547 local governments, 80 did not respond as of 3/14/21.

The overall compliance rate is 85%.

When new data was not reported, we used the most recent figures from prior years.

Village of Phoenix Oak Brook Park District Golf School District 67 (Morton Grove) Oak Park Township Community Consolidated School District 15 (Palatine) Worth Township LaGrange Highlands School District 106 Village of Niles South Holland School District 150 William Leonard Library (Robbins) Western Springs School Dist. 101 Robbins Park District Northfield Township Chicago Heights Park District LaGrange School District 105 J. Sterling Morton High School District 201 (Berwyn/Cicero) North River Expanded Mental Health Service District Hawthorne Park District (Cicero) Norwood Park Fire Protection District (Harwood Heights) Summit Public Library District Niles School District 71 Glenwood-Lynwood Public Library District Eisenhower Public Library District (Harwood Heights) **Blue Island Park District Prospect Heights Public Library District** Justice Public Library District Central Sticknev Park District Worth Park District Justice Park District **Roselle Fire Protection District River Grove Public Library District** Village of Sauk Village Village of Matteson Pleasantdale Park District (Burr Ridge) Posen Public Library District West Harvey-Dixmoor Public School District 147 Phoenix Park District Community Consolidated School District 62 (Des Plaines) Salt Creek Rural Park District (Palatine) Glenbrook High School District 225 (Glenview)

Barrington Library District

Elmhurst Community Unit School District 205 Village of Richton Park Village of Burnham South Suburban College District 510 (South Holland) Village of Willow Springs Harvey Public Library District Schiller Park School District 181 Community Consolidated School District 21 (Wheeling) City of Markham Village of Justice **Bedford Park Park District** Southwest Home Equity Assurance 1 (Chicago) Village of Calumet Park Kenilworth Library District **Riverside Lawn Fire District** Homewood School District 153 Village of Ford Heights Niles Township High School District 219 (Skokie) City of Country Club Hills **Dolton Public Library District** Winnetka-Northfield Public Library District Rhodes School District 84 1/2 (River Grove) Village of University Park Maywood-Melrose Park-Broadview School District 89 Village of Robbins Harvey Park District Elk Grove Rural Fire Protection District Village of East Hazel Crest Village of Stone Park McCook Public Library District Village of Golf South Lyons Township Sanitary District (Countryside) Village of Summit Northlake Public Library **Country Club Hills Park District** City of Harvey Hometown Fire Protection District Dixmoor Public Library District Village of Dixmoor